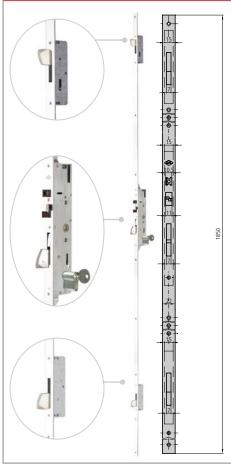
# **SWING DOORS / PIVOT DOORS**



### **MULTIPOINT WITH TILTING DEAD BOLT, 85 mm BETWEEN AXES**



#### **CHARACTERISTIC**

- 12V electric lock with automatic opening with handle or cylinder
- 3 points lock with 16 mm, 22 mm and 24 mm SS flat front plate or 24,5\*6 "U" shape SS front plate
- 1850mm long front plate
- Anticard system
- Compatible with AC and DC
- Minimum effort for door closing
- 15 mm closed box
- 8mm square ruler
- Passing security escutcheon ref. BTI196/1N
- Strike plate according to the lock
- Cylinder set screw

## **2K5 RANGE DUE**

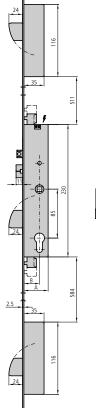
#### **VERSIONS**

- In option 2300 mm long front plate (4K5 range)
- In option 1500 mm long front plate (5K5 range)

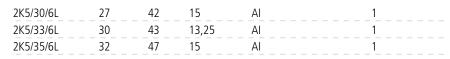
#### **OPTIONAL ACCESSORIES**

- Complete range of strike plates
- Complete range of cylinders
- Electrical contacts CONECT01

DESCRIPTION	REF.	MEASUREMENTS CAM		CAM	FINISH	UNITS —	
		В	Α	FRONT PLATE CYLINDER			



- Latch bolt and dead bolt
- Cylinder not included
- Central strike plate included ref. KCE1K5/6L
- 2 high/low strike plates included: CE296S/6L



\* Other front plates upon request.